

3Q-9M 2014 Results

Conference call – November 14, 2014



Important information

This presentation is being shown to you solely for your information and may not be reproduced, distributed to any other person or published, in whole or in part, for any purpose.

The information in this presentation could include forward-looking statements which are based on current expectations and projections about future events. These forward-looking statements are subject to risks, uncertainties and assumptions about the Company and its subsidiaries and investments. Including, among other things, the development of its business, trends in its operating industry, and future capital expenditures and acquisitions. In light of these risks, uncertainties and assumptions, the events in the forward-looking statements may not occur. No one undertakes to publicly update or revise any such forward-looking statements.

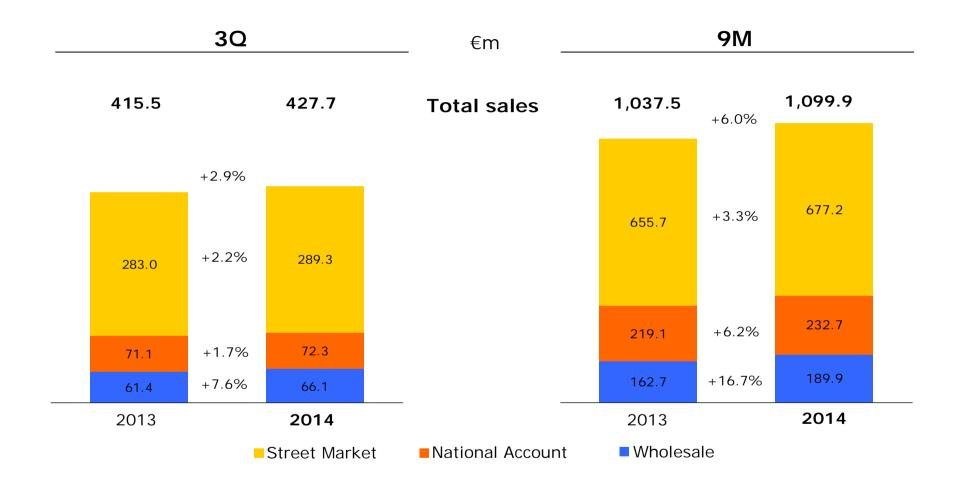
The Group's business is also correlated to tourism flows. Q1 and Q4 represent the low point of the business year, whereby Q2 and Q3 the peak of the seasonality. Therefore quarterly sales, operating results, trade net working capital and net financial indebtedness are impacted by the seasonality and may not be directly compared or extrapolated to obtain forecasts of year-end results.



- MARR continued to over perform its reference market: in key 3Q Organic growth in Street Market and National Account segments was of +3%
- In 3Q all indicators are positive and after nine months top line increased by over 60€m and bottom line by over 3€m

	Third quarter			Nine months			9M
€m	2013	2014	% ch	2013	2014	% ch	change
Total Revenues	422.0	435.7	+3.3%	1,054.0	1,118.1	+6.1%	+64.1
EBITDA	36.6	38.7	+5.5%	78.1	84.6	+8.3%	+6.5
EBIT	31.7	33.8	+6.8%	67.2	72.6	+8.1%	+5.4
Net Income	19.7	21.1	+7.4%	40.0	43.6	+9.0%	+3.6



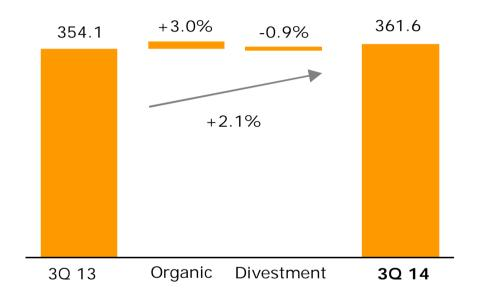


In 3Q MARR grew in all segments and at end of the 9M the total growth was 62.4€m, despite the
effect from the disposal of Alisea (-7.1€m), sold 31 March last



3Q 2014 - Trend in SM and NA segments

€m



- The value of Organic growth net of
 Alisea (3.3€m of sales in 3Q '13) was
 +3.0%
- Price/mix effect for the period measured
 by MARR was ca +1.4%

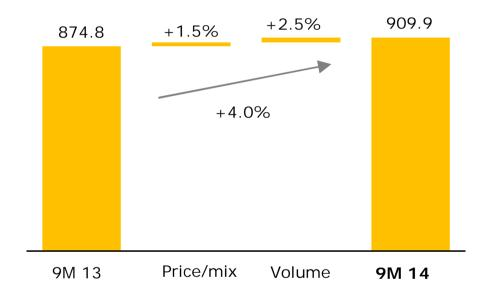
MARR's sales in 3Q to hotels, restaurants and canteens (i.e. Street Market and National
Account segments) over performed the market that - according to *Confcommercio* data
(November, 2014) - showed for "Hotel stays and out of home food consumption" a decrease in quantity of -1.7%, affected by -2.6% in July



Street Market - National Account

client segments

€m



% change	Price/mix	Volume
Grocery	+0.6	+2.9
Meat	+1.6	+3.0
Seafood	+4.0	+0.7

 After 9M positive Price/mix (+1.6 % in 1H) is confirmed and driven by higher prices in Seafood and change of mix in Meat



3Q 13	%	3Q 14	%	€m	9M 13	%	9M 14	%
422.0	100.0%	435.7	100.0%	Total revenues	1,054.0	100.0%	1,118.1	100.0%
(324.7)	-76.9%	(336.7)	-77.3%	Cost of goods sold	(815.2)	-77.3%	(867.8)	-77.6%
(47.6)	-11.3%	(48.5)	-11.1%	Services	(121.1)	-11.5%	(128.9)	-11.5%
(3.0)	-0.7%	(2.8)	-0.6%	Other operating costs	(9.5)	-0.9%	(8.4)	-0.7%
(10.0)	-2.4%	(9.1)	-2.1%	Personnel costs	(30.0)	-2.8%	(28.4)	-2.5%
36.6	8.7%	38.7	8.9%	EBITDA	78.1	7.4%	84.6	7.6%
(4.9)	-1.2%	(4.8)	-1.1%	D&A and provisions	(10.9)	-1.0%	(11.9)	-1.1%
31.7	7.5%	33.8	7.8%	EBIT	67.2	6.4%	72.6	6.5%
(2.2)	-0.5%	(2.5)	-0.6%	Net interest and ForEx	(5.7)	-0.5%	(7.4)	-0.7%
(0.3)	-0.1%	0.0	0.0%	Non recurrent items	(1.4)	-0.1%	0.1	0.0%
29.2	6.9%	31.3	7.2%	Profit before taxes	60.1	5.8%	65.3	5.8%
(9.5)	-2.2%	(10.2)	-2.3%	Taxes	(20.1)	-1.9%	(21.7)	-1.9%
19.7	4.7%	21.1	4.9%	Net income	40.0	3.8%	43.6	3.9%



30.06.13	30.06.14	€m	30.09.13	like for like 30.09.14	reported 30.09.14
30.00.13	30.00.14	em	30.07.13	30.07.14	30.07.14
438.0	426.0	Accounts Receivable	447.0	444.2	425.3
125	112	Days	114	107	103
126.4	128.7	Inventory	98.3	106.4	106.4
46	44	Days	33	33	33
(342.7)	(321.4)	Accounts Payable	(319.3)	(324.6)	(324.6)
10/	100	rioceanie ragazie	10/	101	101
126	109	Days	106	101	101
221.8	233.3	Trade Net Working Capital	226.0	226.1	207.2
45	47	Cash conversion cycle (Days)	41	39	35

• Compared to 30 September 2013 the Reported Trade NWC had a positive effect amounting to 18.9€m due the start of a securitization programme (non recourse sale of receivables), net of which, in any case the Cash conversion cycle improved



Cash flow and Net debt

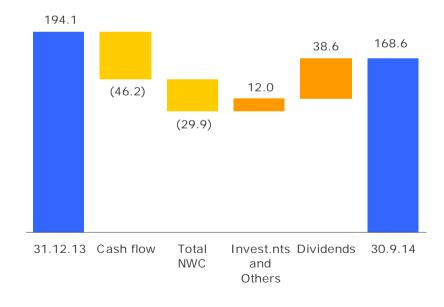
Cash flow

Free cash flow (before dividends)	13.7	66.3
Others	(3.6)	0.8
Investments	(19.4)	(10.6)
Change in Total NWC	(7.2)	29.9
Operating cash flow	43.9	46.2
€m	30.09.13	30.09.14

- Change in Free cash flow, aside from the effect of the start of the securitization, was also due to extraordinary investments:
- 2013 → acquisition of Carnemilia facility
 (processing centre for meat) for 15.5€m
- 2014 → acquisition of going concern of Scapa (3.2€m) and Lelli (4.4€m); CapEx for increase capacity of MARR Sicilia distribution centre (1.5€m)

Net debt

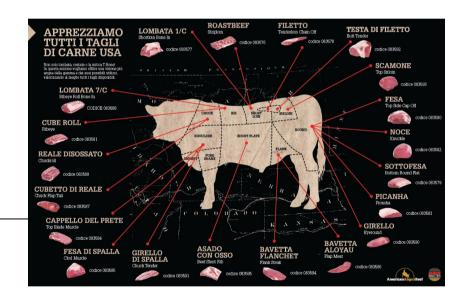
Net debt	(191.4)	(168.6)
Long-term debt	(158.1)	(114.9)
Short-term Net debt	(33.3)	(53.7)
€m	30.09.13	30.09.14





Current trading

- The reference market, as measured in terms of "Hotels stays and out of home food consumption", despite the adverse conditions of July, in August and September showed a -1.3% in quantity. The data confirm the trend of improvement (-1.4% of 2Q and -1.0% of 1Q) compared to the full year 2013 (-3%) (Confcommercio November, 2014)
- The market is still challenging but clients are positive towards proposals that could help them to differentiate their offer, as confirmed by the good results from the recent launch of the American Angus Beef product line



 On the basis of positive 9M, MARR is in line with the 2014 target of consolidating market share and maintaining the levels of profitability reached. With a market share of ca 13%, the 2015 target for MARR remains to consolidate its market presence



Contacts

Investor Relations Department

Antonio Tiso atiso@marr.it tel. +39 0541 746803

mob. +39 331 6873686

Léon Van Lancker Ivanlancker@marr.it mob. +39 335 1872014

MARR S.p.A.

Via Spagna, 20 - 47921 Rimini (Italy)

website www.marr.it

